



## **Highlights**

#### Advanced Radio Technology

#### Tri-Radio Design

- 5 GHz 4x4:4
- 2.4 GHz 2x2:2
- 2.4 GHz / 5 GHz / Sensor

#### Multiple Radio Modes - SSR

- 2.4 GHz / 5 GHz / Sensor
   (2.4 GHz/5GHz)
- 5 GHz / 5 GHz Dual 5 GHz

#### **High Density Environments**

 Delivers exceptional end-user experience even in the densest user environments

#### **WPA3 Support**

 Includes the latest WPA3 Wi-Fi security standard delivering robust protections for users and IoT devices

### Fully Functional over 802.3at

#### **Designed for Harsh Environments**

- IP67 Outdoor Rated
- Extended temp range- 40C to +60C

#### **Smart Management Choices**

 ExtremeCloud IQ delivers powerful, simple and secure public or private cloud management capabilities



# ExtremeWireless™ AP460C

Wi-Fi 6 (802.11ax) Tri-Radio Outdoor Access

The AP460C is a Tri Radio based on advanced radio technology delivers 802.11ax and is designed for harsh environments; from hurricane force winds to sub-zero temperature. The AP460C is IP67 outdoor rated and extends Extreme's Wi-Fi 6 coverage outdoors in a sleek form factor with three different antenna models: AP460C is based on internal Omni antenna, AP460S6C is a internal 60° Sector, and the AP460S12C is based on a 120° Sector for the most challenging outdoor deployments.

The AP460C is based on Wi-Fi 6 Tri-Radios design delivers 802.11ax 2x2:2 data rates on 2.4 GHz and 4x4:4 data rates on 5 GHz concurrently on both the 2.4 GHz and 5 GHz radios and a 3rd radio for a dedicated full time dual banded sensor. The Tri-Radio APs continue the Extreme tradition of software-selectable-radios (SSRs) capable of dual 5 GHz connectivity for outdoor harsh environments.

With more users, more devices, more things, more applications and more threats straining the infrastructure, the AP460 was engineered to meet those challenges. The AP460 combines powerful 802.11ax Wi-Fi 6 technology, advanced security and ML/AI management capabilities together into an enterprise class solution that allows you to deploy high speed, highly secure Wi-Fi into the toughest environments.











### **Built to Suit Your Business Needs**

**Extreme Elements** are the building blocks that allow you to tailor your network to your specific business environment, goals, and objectives. They enable the creation of an Autonomous Network that delivers the positive experiences and business outcomes most important to your organization.

Combining architecture, automation, and artificial intelligence, Extreme Elements enable you to ensure that your uses get what they need — when and where they need it. Providing these superior user experiences is as simple as mixing and matching the right elements.

Learn more at www.extremenetworks.com/extreme-elements/.



# Security

The AP460C delivers the highest level of security services, beginning with support for the latest Wi-Fi Alliance WPA3 security certifications. Additionally, supporting a stateful L2-L7 DPI firewall for context-based access security.



# Wi-Fi 6 Technology

Prior generations of 802.11n, 802.11ac wave 1 and 2, can be considered generational improvements with an emphasis on faster speed. 802.11ax technology instead enhances Wi-Fi efficiency as well as speed, taking Wi-Fi networks to an entirely new level. To learn more about 802.11ax, go to: <a href="https://www.extremenetworks.com/are-you-ready-for-802-11ax/">https://www.extremenetworks.com/are-you-ready-for-802-11ax/</a>



# **Programmable Radios**

Industry's first tri-radio 802.11ax access point with two software selectable radios to optimally manage radios to provide the highest level of client performance while simultaneously providing continuous RF monitoring for security threats. The AP460C intelligent monitoring of the software selectable radios enables network managers configure network RF topology based on user environment and configure the access points in different modes as required.



# **Management Analytics**

In conjunction with management system, cloud or On-premises the AP460C provides a very rich set of data displayed via context driven widgets, representing historical data or a combination of historical and current data. This provides context-specific granularity with perspective views for locations, network, APs, individual client devices as well as policy roles. In each context, administrators can adjust dashboards from widget library.



# **RF Monitoring**

Network managers will appreciate a powerful choice of RF management for their Wi-Fi networks, with Adaptive RF management with Al/ML-like functionality. Adaptive RF algorithms provide intelligent selection of the best channels and transmit power for unimpaired dual 5 GHz operation. Load balancing, band steering and many other attributes of the RF can all be automated.



# **Integrated BLE**

To support both IoT and Guest Engagement services the AP460 integrates Bluetooth to connect with IoT devices with Thread wireless or engage loyalty customers with Apple iBeacon. Enterprises can use API driven applications to send advertisements directly to shoppers, guests, and conference attendees. This makes it ideal for businesses to advertise their app-download pages, captive portals, or site-specific information.

# **Product Specifications**

### **Radio Specifications**

#### Max Users

• SSID per Radio/Total: 8/16

• Users per Radio/total: 512/1024

#### 802.11a

- 5.150-5.850 GHz Operating Frequency
- Orthogonal Frequency Division Multiplexing (OFDM) Modulation
- Rates (Mbps): 54, 48, 36, 24, 18, 12, 9, 6 w/ auto fallback

#### 802.11b

- 2.4-2.5 GHz Operating Frequency
- Direct-Sequence Spread-Spectrum (DSSS) Modulation
- Rates (Mbps): 11, 5.5, 2, 1 w/ auto fallback

#### 802.11g

- 2.4-2.5 GHz Operating Frequency
- Orthogonal Frequency Division Multiplexing (OFDM) Modulation
- Rates (Mbps): 54, 48, 36, 24, 18, 12, 9, 6 w/ auto fallback

#### 802.11r

- · 2.4-2.5 GHz and 5.150-5.850 GHz Operating Frequency
- 802 11n Modulation
- Rates (Mbps): MCSO MCS31 (6.5MBps 600Mbps)
  - 5G: 4x4 Multiple-In, Multiple-Out (MIMO) Radio
  - 2.4G: 2x2 Multiple-In, Multiple-Out (MIMO) Radio
- HT20 High-Throughput (HT) Support (for both 2.4 GHz and 5 GHz)
- HT40 High-Throughput (HT) Support for 5 GHz
- A-MPDU and A-MSDU Frame Aggregation

#### 802.11ac

- 5.150-5.850 GHz Operating Frequency
- 802.11ac Modulation (256-QAM)
- Rates (Mbps): MCSO-MCS9 (6.5Mbps 3467Mbps), NSS = 1-4.
- 2x2:2 Stream Multiple-In, Multiple-Out (MIMO) Radio
- VHT20/VHT40/VHT80 support
- TxBF (Transmit Beamforming)

#### 802.11ax (for 5 GHz Sensor)

- 5.150-5.850 GHz Operating Frequency
- 802.11ax Modulation (1024-QAM)
- Dual-band OFDMA
- Rates (Mbps): HEO-HE11 (8 Mbps 1200 Mbps), NSS = 1-2.
- 2x2:2 Stream Multiple-In, Multiple-Out (MIMO) Radio
- VHT20/VHT40/VHT80/VHT160 support
- TxBF (Transmit Beamforming)

#### 802.11ax (for 5 GHz Radio)

- 2.4-2.5 GHz and 5.150-5.850 GHz Operating Frequency
- 802.11ax Modulation (1024-QAM)
- Dual-band OFDMA
- Rates (Mbps):
  - 5G: HEO-HE11 (8 Mbps 4800 Mbps)
  - 2.4G: HE0-HE11 (8Mbps 574 Mbps)
- 4x4:4 Stream Multiple-In, Multiple-Out (MIMO) Radio
- HE20/HE40/HE80/HE160 support for 5 GHz
- HE20/HE40 support for 2.4 GHz
- DL SU-MIMO and MU-MIMO
- TxBF (Transmit Beamforming)

#### Radios

- BLE 5 Radio Bluetooth® Low Energy
- USB 2.0, Type A , 5V, .5A

#### Interfaces

- 100/1000/2500 Mbps auto-negotiation Ethernet port, RJ45 PoE (Power over Ethernet 802.3at) Port
- 10/100/1000 Mbps auto-negotiation Ethernet port, RJ45

### **Power Specifications**

• IEEE 802.3at PoE Power

### Physical:

- AP460C: 9.4" x 9.4" x 2.9" (237.6 mm x 237.6 mm x 57 mm)
- AP460C: 4 lbs (1.8 kg)

### **Power Options**

- Power Draw: Typical: 11.5W; Max. 15.23W
- 802.3at Power over Ethernet (PoE) capable Gigabit Ethernet port (RJ-45 power input pins: Wires 4,5.7.8 or 1,2,3,6)
- 802.3af Power over Ethernet injector

### **Antennas**

#### AP460C - Internal OMNI Antennas

- (2) Integrated single band, 5.1-5.8 GHz omnidirectional antennas
- (4) Integrated dual band, 2.4-2.5 GHz and 5.1-5.8 GHz omnidirectional
- (1) Integrated single band, 2.4-2.5 GHz omnidirectional antennas for BLE

#### AP460S6C - Internal 60° Sector. Antennas

- (2) Integrated single band, 5.1-5.8 GHz sector antennas
- (4) Integrated dual band, 2.4-2.5 GHz and 5.1-5.8 GHz sector antennas
- (1) Integrated single band, 2.4-2.5 GHz omnidirectional antennas for BLE

#### AP460S12C - Internal 120° Sector, Antennas

- (2) Integrated single band, 5.1-5.8 GHz sector antennas
- (4) Integrated dual band, 2.4-2.5 GHz and 5.1-5.8 GHz sector antennas
- (1) Integrated single band, 2.4-2.5 GHz omnidirectional antennas for BLE

#### **Environmental**

- Operating: -40 to 60°C
- Storage: -40 to 70 °C
- Humidity: 0% to 95% (non-condensing)

#### **Environmental Discharge**

• +/- 8KV contact and +/- 15 KV air

### **Environmental Compliance**

• Housing: IP67 rated outdoor use

#### Regulatory Compliance

**Product Safety Certifications** 

- IEC 60950-1, EN 60950-1, UL 60950-1, CSA 22.2 No.60950-1-03 AS/NZS 60950.1,
- RoHS Directive 2011/65/EU

### Radio Approvals

- FCC CFR 47 Part 15, Class B, ICES-003 Class B, FCC Subpart C 15.247,
   FCC Subpart E 15.407, RSS247, EN 301 893, EN 300 328, EN 301 489 1
   and 17, EN 50385, EN 55032 (CISPR 32), EN 60601-1-2,
- AS/NZS4268 + CISPR32

Wi-Fi Alliance Certifications		
Connectivity	Wi-Fi CERTIFIED 6 <sup>™</sup> Wi-Fi CERTIFIED <sup>™</sup> a, b, g, n, ac WPA <sup>™</sup> - Enterprise, Personal WPA2 <sup>™</sup> - Enterprise, Personal WPA3 <sup>™</sup> - Enterprise, Personal	
Optimization	Wi-Fi Agile Multiband™ WMM® WMM®-Power Save	

# Peak Antenna Gain

# AP460C Max Antenna Gain (Integrated Antenna)

Software Mode	WiFi 0	WiFi 1	WiFi 2	IoT Radio	Azimuth Beamwidth	Elevation Beamwidth
Dual Band	2.4 Ghz 3.24dBi	5 Ghz 4.21dBi	2.4 Ghz 3.74dBi/ 5 Ghz 3.42dBi	3.2dBi	360	150
Dual 5G	5 Ghz 3.56dBi	5 Ghz 4.21dBi	2.4 Ghz 3.74dBi 5 Ghz 3.42dBi	3.2dBi	360	150

# AP460S6C Max Antenna Gain (Integrated Antenna)

Software Mode	WiFi 0	WiFi 1	WiFi 2	IoT Radio	Azimuth Beamwidth	Elevation Beamwidth
Dual Band	2.4 Ghz 7.83dBi	5 Ghz 8.06dBi	2.4 Ghz 7.59dBi/ 5 Ghz 7.63dBi	7.9dBi	60	60
Dual 5G	5 Ghz 7.83dBi	5Ghz 8.06dBi	2.4 Ghz 7.59dBi/ 5 Ghz 7.63dBi	7.9dBi	60	60

# AP460S12C Max Antenna Gain (Integrated Antenna)

Software Mode	WiFi O	WiFi 1	WiFi 2	IoT Radio	Azimuth Beamwidth	Elevation Beamwidth
Dual Band	2.4 Ghz 6.46dBi	5 Ghz 6.25dBi	2.4 Ghz 5.53dBi/ 5 Ghz 5.54dBi	6.63dBi	120	70
Dual 5G	5 Ghz 6.34dBi	5Ghz 6.25dBi	2.4 Ghz 5.53dBi/ 5 Ghz 5.54dBi	6.63dBi	120	70

# Power and Receive Sensitivity - 2.4 GHz

Channel	Data Rate	Power (dBm)	Sensitivity
11b	1 - 11 Mbps	18, 16	-93, -87
11.0	6 Mbps	18	-89
11g	54 Mbps	15	-72
11n HT20	MCS0, 7	18, 14	-89, -70
11n HT40	MCS0, 7	18, 14	-86, -68
11ax HE20	HEO, 11	18, 11	-89, -59
11ax HE40	HEO, 11	18, 11	-86, -56

# Power and Receive Sensitivity - 5 GHz (High band)

Channel	Data Rate	Power (dBm)	Sensitivity
11_	6 Mbps	20	-89
11a	54 Mbps	17	-72
11n HT20	MCS0, 7	20, 16	-89, -70
11n HT40	MCS0, 7	19, 16	-86, -68
11ac VHT20	MCS0, 8	20, 15	-89, -66
11ac VHT40	MCS0, 9	19, 15	-86, -61
11ac VHT80	MCS0, 9	18, 15	-84, -54
11ac VHT160	MCS0, 9	17, 14	-78, -49
11ax HE20	HEO, 11	20, 15	-89, -59
11ax HE40	HEO, 11	19, 15	-86, -56
11ax HE80	HEO, 11	18, 15	-84, -53
11ax HE160	HEO, 11	17, 14	-78, -47

# Power and Receive Sensitivity - 5 GHz (Full Band)

Channel	Data Rate	Power (dBm)	Sensitivity
11a	6 Mbps	21	-90
Ha	54 Mbps	18	-73
11n HT20	MCS0, 7	21, 17	-90, -71
11n HT40	MCS0, 7	20, 17	-87, -69
11ac VHT20	MCS0, 8	21, 16	-90, -67
11ac VHT40	MCS0, 9	20, 16	-87, -62
11ac VHT80	MCS0, 9	19, 16	-85, -55
11ac VHT160	MCS0, 9	18, 15	-79, -50
11ax HE20	HEO, 11	21, 16	-90, -60
11ax HE40	HEO, 11	20, 16	-87, -57
11ax HE80	HEO, 11	19, 16	-85, -54
11ax HE160	HEO, 11	18, 15	-79, -48

# Power and Receive Sensitivity - 5 GHz (Low Band)

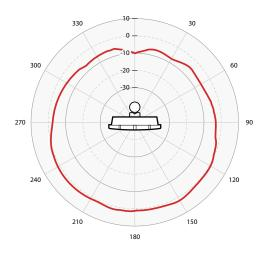
Channel	Data Rate	Power (dBm)	Sensitivity
11a	6 Mbps	18	-89
Ha	54 Mbps	16	-72
11n HT20	MCS0, 7	18, 15	-89, -70
11n HT40	MCS0, 7	18, 15	-86, -68
11ac VHT20	MCS0, 8	18, 14	-89, -66
11ac VHT40	MCS0, 9	18, 14	-86, -61
11ac VHT80	MCS0, 9	18, 14	-84, -54
11ax HE20	HEO, 11	18, 13	-89, -59
11ax HE40	HEO, 11	18, 13	-86, -56
11ax HE80	HEO, 11	18, 13	-84, -53

Maximum EIRP may vary based upon deployed country

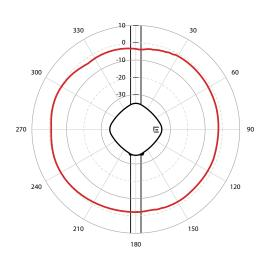
# 460C Radiation Patterns - Azimuth and Elevation

Radio O Azimuth — 2.4GHz

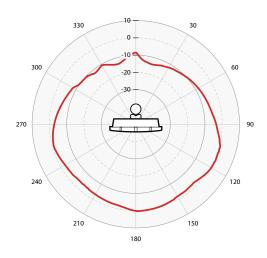
Radio O Elevation — 2.4GHz



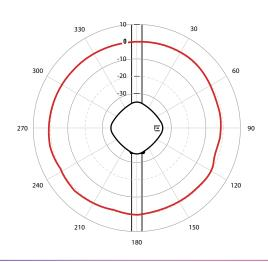
Radio O Azimuth — 5GHz



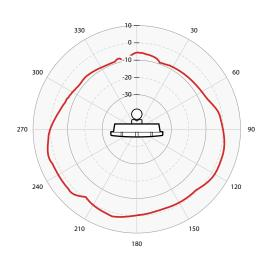
Radio O Elevation — 5GHz



Radio 1 Azimuth — 5GHz

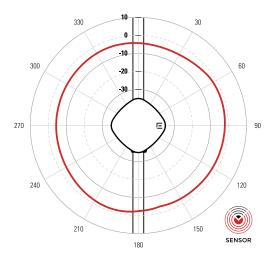


Radio 1 Elevation — 5GHz

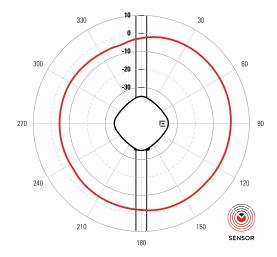


# **Sensor Patterns - Azimuth and Elevation**

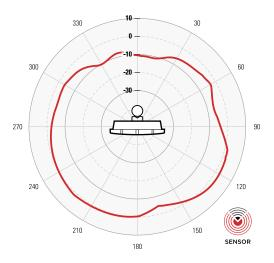
## Azimuth — 2.4GHz



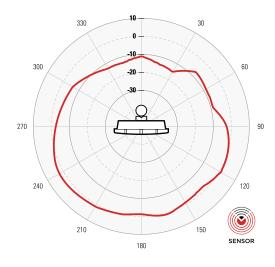
Azimuth — 5GHz



## Elevation — 2.4GHz



Elevation — 5GHz



# **Ordering Information**

## AP460 SKUs

SKU	Description
AP460C-FCC	ExtremeCloud IQ: Outdoor Tri Radio WiFi6 AP, 2.4 GHz, 5GHz, and Sensor w/ Dual 5GHz and Mulitrate Port. Environmentally friendly, Light, power sensors, BLE. AI/ML green mode. ONMI antennas. NA
AP460C-CAN	ExtremeCloud IQ: Outdoor Tri Radio WiFi6 AP, 2.4 GHz, 5GHz, and Sensor w/ Dual 5GHz and Mulitrate Port. Environmentally friendly, Light, power sensors, BLE. AI/ML green mode. ONMI antennas. T-Bar. Canada
AP460C-WR	ExtremeCloud IQ: Outdoor Tri Radio WiFi6 AP, 2.4 GHz, 5GHz, and Sensor w/ Dual 5GHz and Mulitrate Port. Environmentally friendly, Light, power sensors, BLE. AI/ML green mode. ONMI antennas. T-Bar. Rest of World
AP460S6C-FCC	ExtremeCloud IQ: Outdoor Tri Radio WiFi6 AP, 2.4 GHz, 5GHz, and Sensor w/ Dual 5GHz and Mulitrate Port. Environmentally friendly, Light, power sensors, BLE. AI/ML green mode. Internal 60 ° Sector. NA
AP460S6C-CAN	ExtremeCloud IQ: Outdoor Tri Radio WiFi6 AP, 2.4 GHz, 5GHz, and Sensor w/ Dual 5GHz and Mulitrate Port. Environmentally friendly, Light, power sensors, BLE. AI/ML green mode. Internal 60 ° Sector. Canada
AP460S6C-WR	ExtremeCloud IQ: Outdoor Tri Radio WiFi6 AP, 2.4 GHz, 5GHz, and Sensor w/ Dual 5GHz and Mulitrate Port. Environmentally friendly, Light, power sensors, BLE. AI/ML green mode. Internal 60 ° Sector. Rest of World
AP460S12C-FCC	ExtremeCloud IQ: Outdoor Tri Radio WiFi6 AP, 2.4 GHz, 5GHz, and Sensor w/ Dual 5GHz and Mulitrate Port. Environmentally friendly, Light, power sensors, BLE. AI/ML green mode. Internal 120 ° Sector. NA
AP460S12C-CAN	ExtremeCloud IQ: Outdoor Tri Radio WiFi6 AP, 2.4 GHz, 5GHz, and Sensor w/ Dual 5GHz and Mulitrate Port. Environmentally friendly, Light, power sensors, BLE. AI/ML green mode. Internal 120 ° Sector. Canada
AP460S12C-FCC	ExtremeCloud IQ: Outdoor Tri Radio WiFi6 AP, 2.4 GHz, 5GHz, and Sensor w/ Dual 5GHz and Mulitrate Port. Environmentally friendly, Light, power sensors, BLE. AI/ML green mode. Internal 120 ° Sector. NA
	Power Accessories
PD-9001GO-ENT	Outdoor 802.3at PoE single port midspan
AH-ACC-PW-CBL-US	6ft 18 AWG universal power cord with US plug
AH-ACC-PW-CBL-UK	6ft universal power cord with UK plug
AH-ACC-PW-CBL-EU	6ft universal power cord with EU plug
AH-ACC-PW-CBL-AU	6ft universal power cord with AU plug
AH-ACC-PW-CBL-JP	6ft universal power cord with Japan plug
AH-ACC-PW-CBL-KR	6ft universal power cord with Korea plug

	Mounting Accessories
AH-ACC-STRP-MRN	Outdoor AP stainless steel hose strap for 3-15" diameter pole (larger pole)
AH-ACC-BKT-ASM	Outdoor AP stainless steel wall bracket assembly

Note: Order quantity (2) AH-ACC-STRP-MRN for pole mounting



For more information please contact Chi Corporation.



John Thome, President 440-498-2310 jthome@chicorporation.com ChiCorporation.com